MANAGING DATA AND ANALYSIS IN A EUROPEAN PROJECT: INJURY SURVEILLANCE AND BURDEN ASSESSMENT

RONAN A LYONS, SAMANTHA TURNER, ANGHARAD WALTERS, JANE LYONS, ASHLEY AKBARI, WIM ROGMANS, RUPERT KISSER, BJARNE LARSEN, HUIB VALKENBERG,
DRITAN BEJKO, ROBERT BAUER, MONICA STEINER, GABRIELE ELLSAESSER



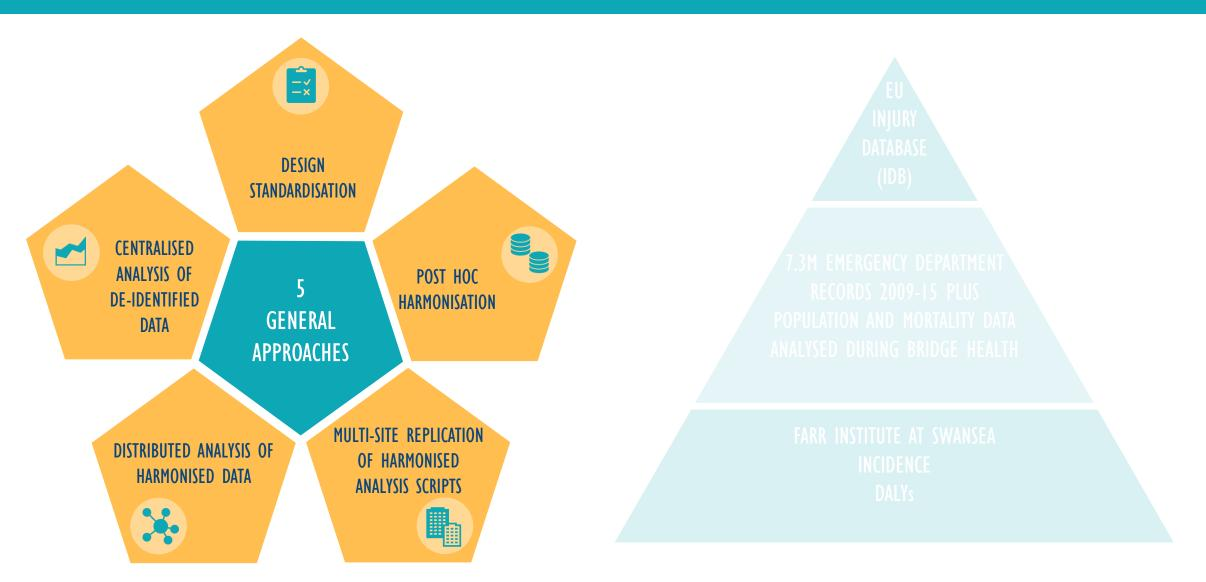




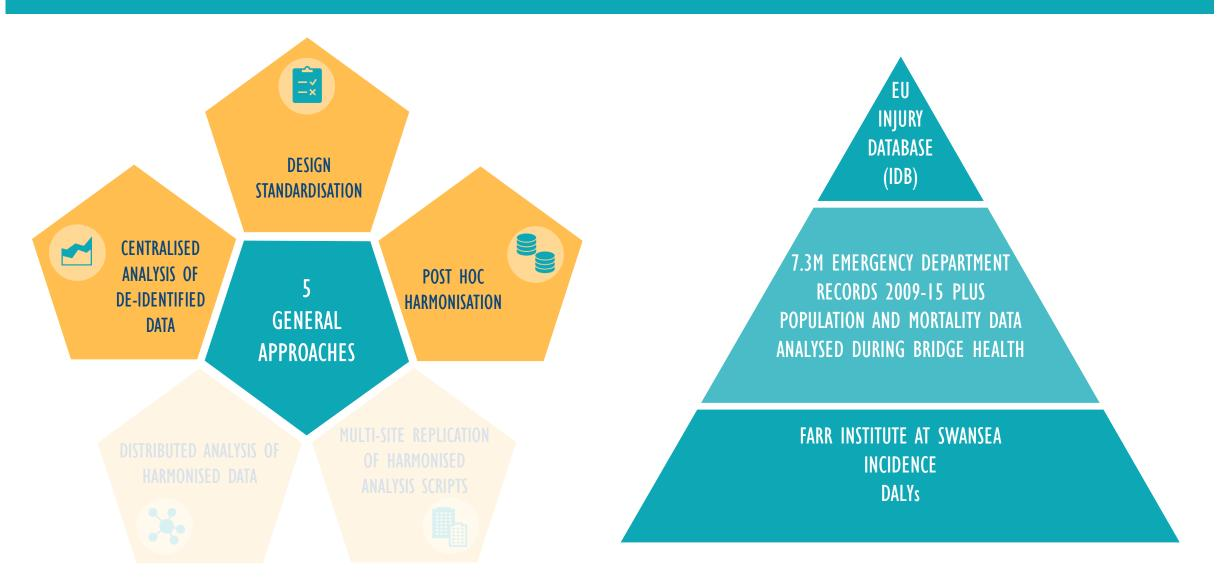




CROSS NATIONAL COMPARISONS AND ANALYSIS




CROSS NATIONAL COMPARISONS AND ANALYSIS



BACKGROUND



HOSPITAL ADMISSIONS DALY



METHODS

DALY = YEARS LIFE LOST (YLL) + YEARS LOST DUE TO DISABILITY (YLD)

ED ATTENDANCES (NOT ADMITTED)



FATAL INJURY DATA DISABILITY WEIGHTS

REMAINING YEARS OF LIFE



DATA RECORDED IN THE IDB MINIMUM DATA SET



DATA RECORDED IN THE IDB MINIMUM DATA SET

YLD



WORLD HEALTH
ORGANISATION EUROPEAN
DETAILED MORTALITY
DATABASE

LL



VALIDATING AND IMPROVING INJURY BURDEN ESTIMATES (INJURY-VIBES) STUDY

YLD



GLOBAL BURDEN OF DISEASE BURDEN CALCULATOR

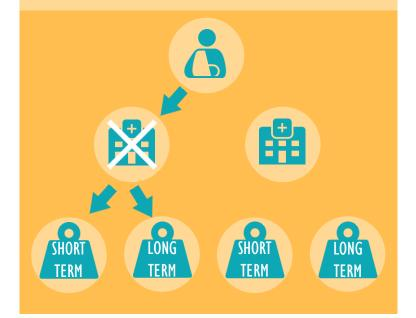
LD & YLL

ICONS BY ICONS8 (https://icons8.com)

METHODS

STEP I — MAP WEIGHTS

MAP NON-HOSPITALISED/HOSPITALISED SHORT
AND LONG TERM DISABILITY WEIGHTS TO
INJURY CASES IN IDB-MDS



STEP 2 - YLD

MULTIPLY LONG TERM WEIGHTS BY
REMAINING YEARS OF LIFE. SUM WITH SHORT
TERM WEIGHTS TO PRODUCE
HOSPITALISED/NON-HOSPITALISED YLD



STEP 3 - YLL

ASSIGN REMAINING YEARS OF LIFE LOST TO EACH FATAL CASE

YLL =

EUROPEAN ED ESTIMATED INJURY INCIDENCE RATE BY AGE/GENDER

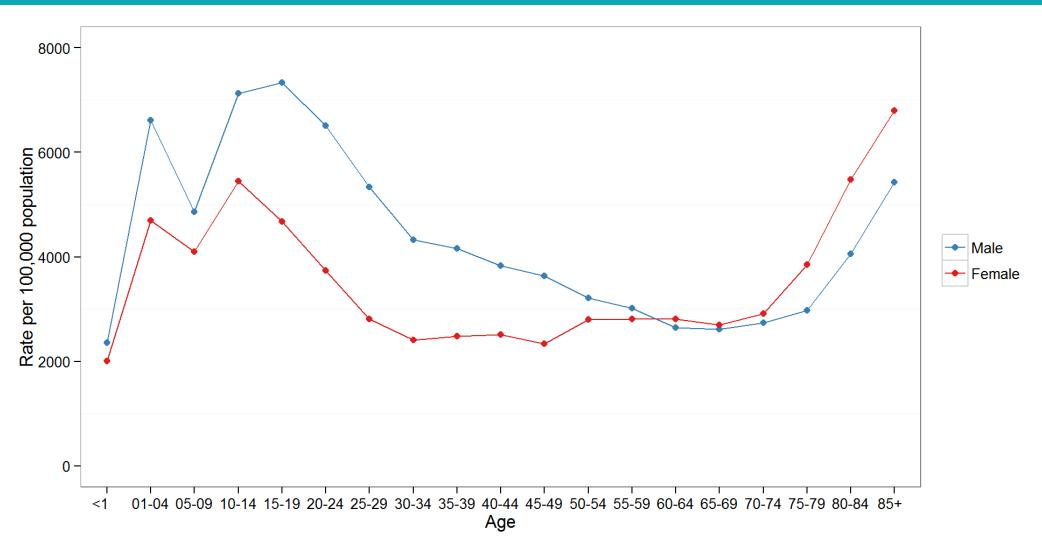
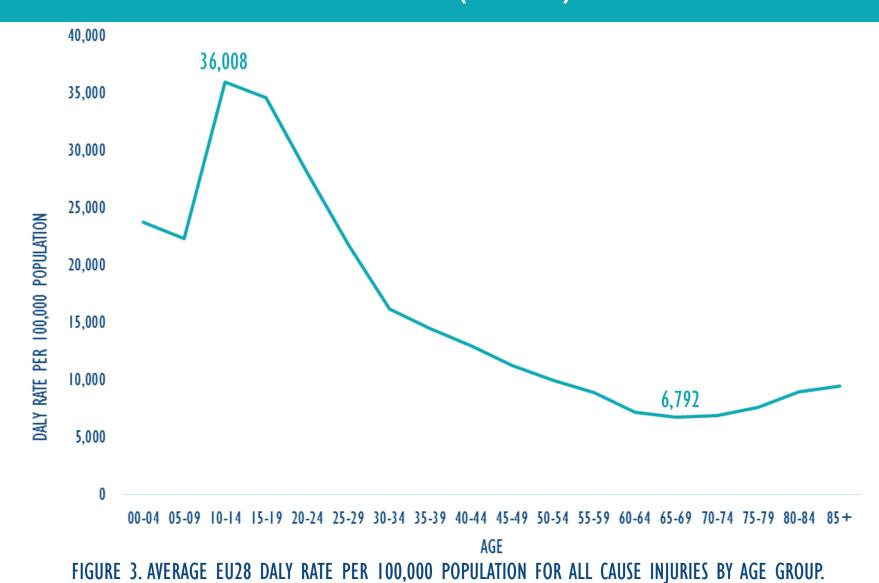


FIGURE 1. IDB BASED ALL CAUSE INJURY ANNUAL AVERAGE RATES PER 100,000 POPULATION BY AGE AND GENDER

ESTIMATED DALY RATE (EU28) BY AGE-GROUP



ESTIMATED INJURY DALY RATE BY COUNTRY

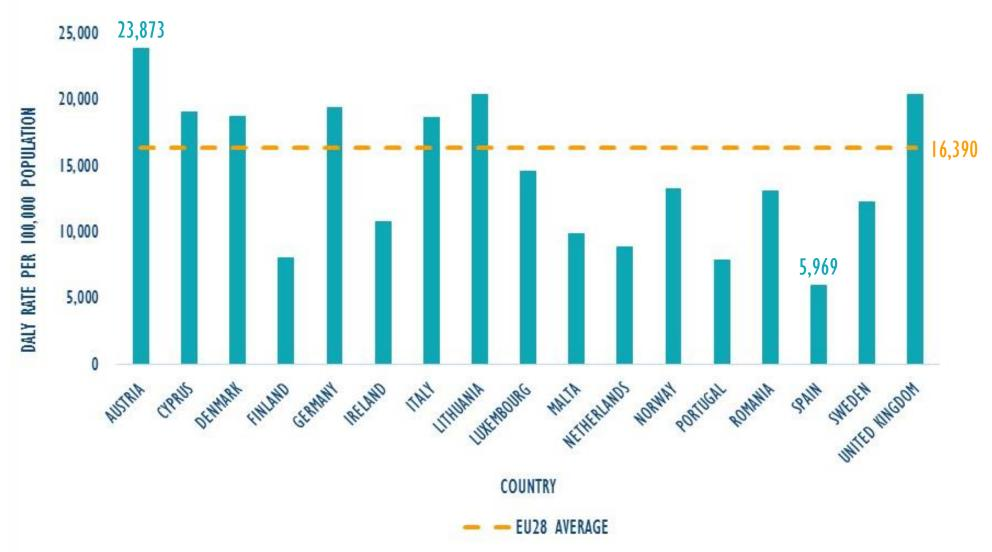


FIGURE 1. DALY RATE PER 100,000 POPULATION FOR ALL CAUSE INJURIES BY COUNTRY. THE ORANGE DASHED LINE REPRESENTS THE EU28 AVERAGE.

EUROPEAN ED ESTIMATED SELF-HARM INJURY RATE BY AGE/GENDER

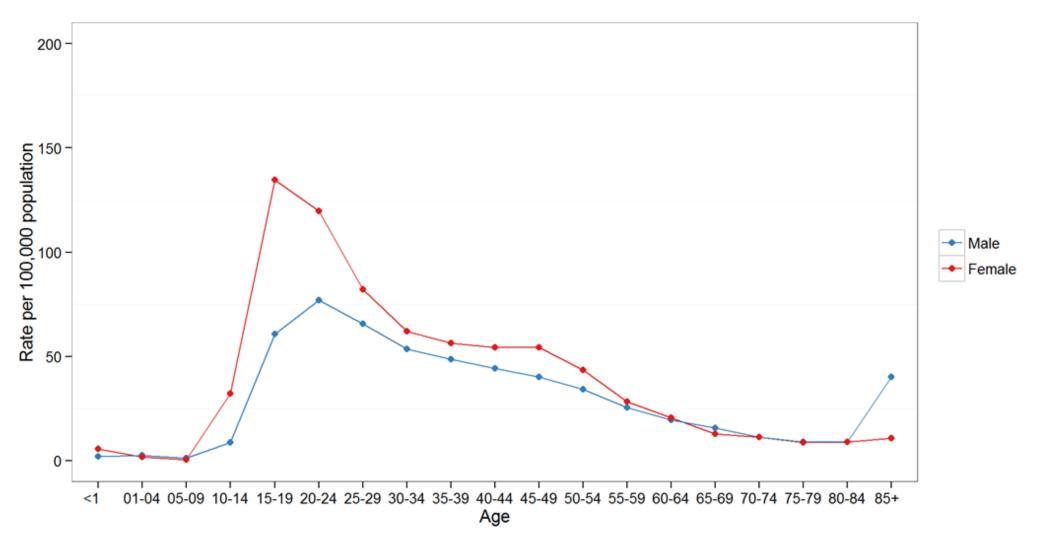


FIGURE 3. IDB BASED SELF-HARM ANNUAL AVERAGE RATES PER 100,000 POPULATION BY AGE AND GENDER

EUROPEAN ESTIMATED SELF-HARM DALY RATE BY AGE-GROUP

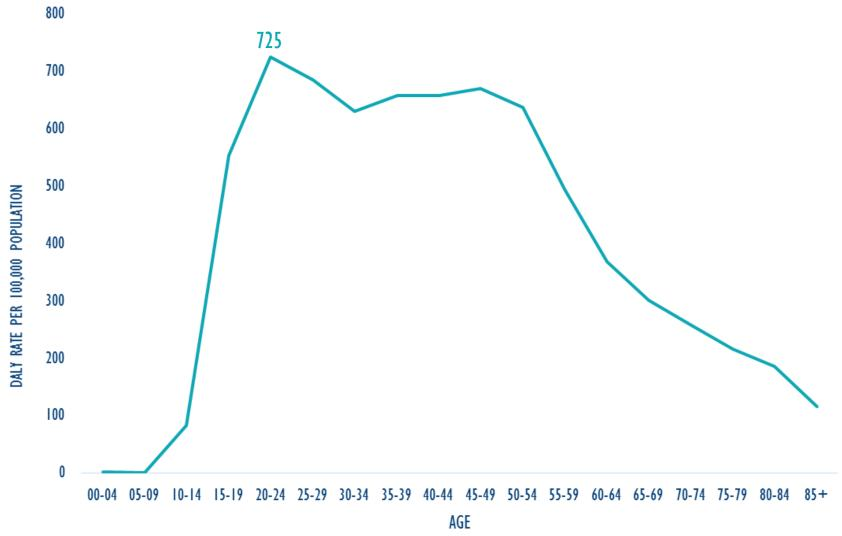


FIGURE 5. AVERAGE EU28 DALY RATE PER 100,000 POPULATION FOR SELF-HARM INJURIES BY AGE GROUP.

EUROPEAN ESTIMATED DALY RATE BY INTENT/CATEGORY

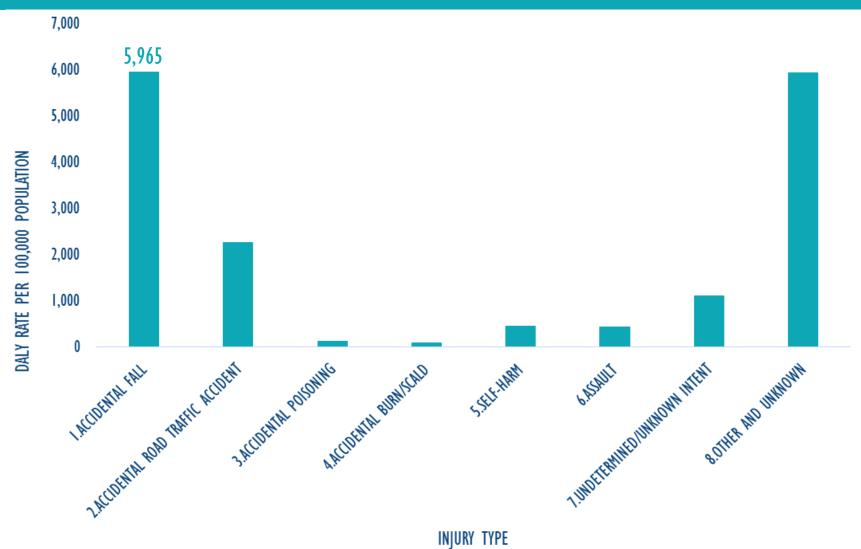
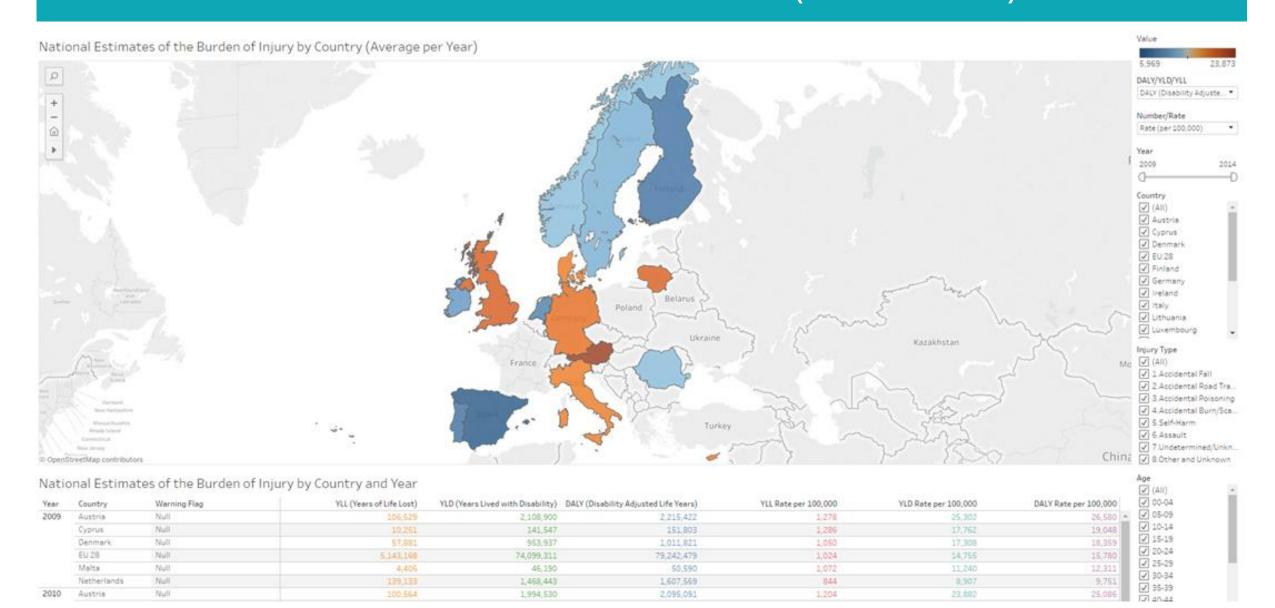


FIGURE 6. AVERAGE EU28 DALY RATE PER 100,000 POPULATION BY TYPE OF INJURY.

IDB-BOI INTERACTIVE TOOL (IDB-BOI.EU)



DISCUSSION & CONCLUSION

